

Vertical glass processing with integrated waterjet technology

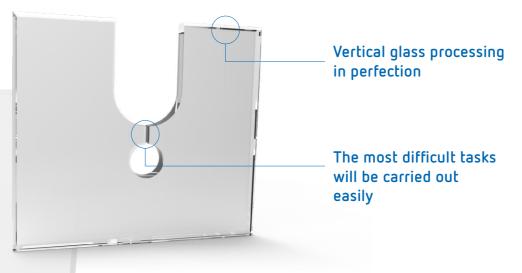


systron proHD 3525 / 5027 / 6033



The systron proHD is a vertical glass processing centre **with integrated waterjet technology.** The machining of contours and cut-outs can be performed with the highest precision and shortest cycle time due to the solid construction and the use of our patented systems. A barrier-free design enables the operator an easy access to all machine components, also having an ergonomically working position.

All in one! **This is exactly what** we can do for you!



- Grinding of inner and outer contours
- Polishing of inner and outer contours
- Holes and cutouts by means of water jet technology
- Double-sided deep counter sinking by means of the helix method


systron introduces new standards



Highlights

4


- Constant polishing quality by precisely controlled polishing pressure
- Vibration-free machining prevents chipping
- Arris parallelism guaranteed by **patented water-cushion** guidance
- High pressure tool cooling over the entire tool circumference
- Automatic positioning of the glass sheets, also for special shapes
- Low maintenance costs of the high pressure unit by new / patented systems
- Continuously protected suction cups
- No mechanical contact at machining coated glass surfaces
- Intuitive graphical machine interface enables **easy operation of the system**











- High performance spindle
 Transport system, by means
- of suction cups
- 3. Automatic glass measurement
- 4. 50-fold tool exchanger
- 5. Waterjet cutting head

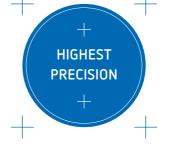
Patented waterjet cutting technology



Up to 4000 bar pressure waterjet allows extremely fast cutting of all inner- and outer contours with even complex geometries with highest precision.



Patented waterjet cutting technology



The waterjet technology enables shortest cycle times. High quality waterjet cut contours can be toughened without post-processing. A reduction of production time up to 50% is possible.


Highlights

Chain magazine for 50 tool holders - up to 100 tools

Tool exchange times below 7 seconds

Storage of the tools outside the wet area

Clear view at the tool magazine due to a glass front





Up to 100 tools

Massive vibration-free machine construction

A massive machine base frame and high-resolution servo axes are the basis for a very high-quality machining and polishing quality, which is guaranteed even after years of shift production. The integrated, modular design of the machine bed enables adaptation of the system for all production needs

All processing steps performed with one machine in one clamping

- Cutouts and holes all performed by waterjet
- Inner and outer contours ground and polished



Features

Processing cabin


An optimal observation of the machining processes given by the spacious and easyto-view processing cabin.





Clamping beam equipped with suction cups

The X-axis is equipped with integrated tiltable suction cups. Only the required ones will be tilted out of the protected area.



Processing spindle

- Optimal grinding and polishing pattern
- 2 tools
 per tool holder
- with ample power reserves
 for all kinds of processing

Water cushion

- Patented process
- Follows the glass surface

High pressure aggregate

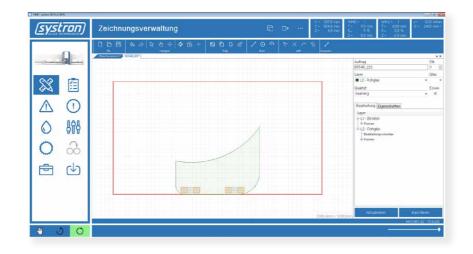
- New technology



Control & Software

CAD-Software

The shape catalogue integrated in the CAD-Program allows you to quickly create production drawings, complex shapes can be transferred directly via DXF import. In order to better control the position of the vacuum cups and the orbits of the individual processing steps, those are displayed in advance.



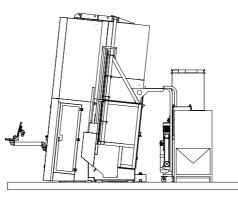
<u>sys</u>	tron)	Werkzeugda	ten					6	G•		$\frac{T}{E_{\rm E}} e$	0.00 mm 0 N	U =	00 mimin 0 min 1 0,0 mm 0 N
	0	- Werkzoughalter Name	18 - 8mm D 100 Grob-F	enschieder										
		- Daten	18								1			
00	1993	Beschreibung	8mm D100 Grob-Feins	chiefer										
XX	笛	Тур	Domaufnahme											
44		Position 1	Feinschleiter							•				
\triangle		Position 2	Grobschleifer											
and the second second				Beschreibung	8mm D100 Grobs	chiefer								
\triangle	0			Durchmesser min	90,00	mm	Lange	60,63 -	mm					
	S			Durchmesser	96,45	mm	Larige max	78,00	mm					
~	0	and the second s		Durchmesser max	101,00	mm	Vorsetzen Z	12						
()	00			Glasstarko	8,00	mm	Versetzbreite Z	0,00 🔆	mm					
	00			Verschleiß Radius	0,30 1	mm	Drehzahl Ø100	7000 -	Ulmin					
101	\Diamond			Laufieistung	609,07	m	Vorschub	11000 :	mmimin					
818	\approx	and the second s		Schartinterval	70,00 0		Schartstation	2						
				Scharfung in	36,19 -		Abtrag Schärtung	3.00 -	mm					
r de la	rt7													
	Ċ			Messinterval	200,00 (Eckenkorrektur Läng	10,00 :						
				Messung in	193,27	m	Eckenkomektur Höhe	0,10 +	mm					

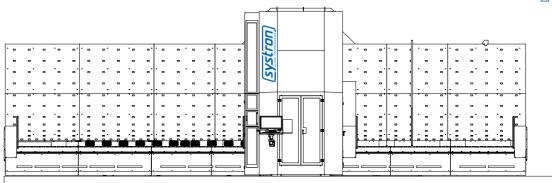
Machine control system

The intuitive machine software is clearly displayed on a multi-touch panel. A new operating concept allows fast and accurate axis positioning in manual mode. Example tool data: After entering the data of the tool holder, the build-up of the tool cone will be displayed graphically. The associated adjustment parameters are **displayed clearly in** one screen.

Technical data

		proHD 3525	proHD 5027	proHD 6033	
General technical data					
Max. glass size	mm	3500 x 2500	5000 x 2700	6000 x 3300	
Min. glass size	mm	600 x 200	600 x 200	600 x 200	
Max. sheet weight	kg/m	200	200	200	
Glass thickness	mm	3 – 25	3 – 25	3 – 25	
Glass transport height	mm	760	760	760	
Sheet inclination	degrees	б°	6°	6°	
Max. grinding speed	m/min.	25	25	25	
Automatic central lubrication		⊠			
Automatic tool measurement		0	0	0	
Automatic tool dressing device		0	0	0	
Automatic profiling device for polishing wheels		0	0	0	
Dimensions					
Machine length	mm	10625	13820	15915	
Machine height		4290	4490	5090	





⊠ standard O option





systron GmbH . Pfarrwald 47 . 3354 Wolfsbach . Austria +43 7477 44152 . office@systron.at . www.systron.at